

PO Box 729 Union, SC 29379

University of South Carolina Union EQUITY IN ATHLETICS DISCLOSURE ACT

The Report of Athletic Program Participation Rates and Financial Support Data Athletic Director: Zachary Simmons Email: SIMMONZB@mailbox.sc.edu Phone: 864-762-0039 Campus Dean: Dr. Randy Lowell Associate Dean for Academic Affairs: Dr. Maggie Aziz Reporting Year: July 1, 2023 - June 30, 2024 Reporting Official: Kristie Roberson Title: Director of Budget & Finance Sanctioning Body: NJCAA Regional X - Division I

Enrollment - Full-Time Undergraduates		
	Number	Percent
Male full-time undergraduates	139	57%
Female full-time undergraduate	106	43%
TOTAL	245	100%



2024 EADA Survey

Institution: (218706)

User ID: E2187061

Screening Questions

Please answer these questions carefully as your responses will determine which subsequent data entry screens are appropriate for your institution.

1. How wi	ll you report Operating (Game-day) Expenses?									
۲	By Team O Per Participant									
2. Select	he type of varsity sports teams at your institution.									
\checkmark	Men's Teams									
\checkmark	Women's Teams									
	Coed Teams									
3. Do any of your teams have assistant coaches?										
۲	Yes									
	Men's Teams									

- Women's Teams
- Coed Teams

If you save the data on this screen, then return to the screen to make c	hanges, note the following:
--	-----------------------------

- 1) If you select an additional type of team remember to include associated data for that type of team on subsequent screens;
- 2) If you delete a type of team but have already entered associated data on other screens, all associated data for that type of team will be deleted from subsequent screens. However, because the survey system has to recalculate the totals, you must re-save every screen.

Sports Selection - Men's and Women's Teams

Select the varsity sports teams at your institution.

Sport	Men's	Women's	Sport	Men's	Women's
Archery			Badminton		
Baseball	\checkmark		Basketball		
Beach Volleyball			Bowling		
Cross Country			Diving		
Equestrian			Fencing		
Field Hockey			Football		
Golf			Gymnastics		
Ice Hockey			Lacrosse		


O No

Rifle		Rodeo		
Rowing		Sailing		
Skiing		Soccer	\checkmark	
Softball	\checkmark	Squash		
Swimming		Swimming and Diving (combined)		
Synchronized Swimming		Table Tennis		
Team Handball		Tennis		
Track and Field (Indoor)		Track and Field (Outdoor)		
Track and Field and Cross Country (combined)		Volleyball		
Water Polo		Weight Lifting		
Wrestling		Other Varsity Sports (Specify sports in the caveat box.)*		

Caveat (Specify Other Varsity Sports): *Use the caveat to list the "Other Varsity Sports" if you checked the box above. You should only include intercollegiate varsity sports in your EADA disclosures.

*The caveat on this screen is for internal use and does not appear on the EADA Dissemination Website (public site).

If you want information to appear on the public site, enter it on the Athletic Participation screen.



If you save the data on this screen, then return to the screen to make changes, note the following:

- 1) If you select an additional team remember to include associated data for that sport on subsequent screens;
- 2) If you delete a sport but have already entered associated data on other screens, all associated data for that sport will be deleted from subsequent screens. However, because the survey system has to recalculate the totals, you must re-save every screen.

Athletics Participation - Men's and Women's Teams

Enter the number of participants as of the day of the first scheduled contest.

Varsity Teams	Men's Teams	Women's Teams
Baseball	56	
Soccer	24	
Softball		19
Volleyball		12
Total Participants Men's and Women's Teams	80	31

Unduplicated Count of Participants

(This is a head count. If an individual participates on more than one team, count that individual only once on this line.) 80

31

CAVEAT

*For each men's or women's team that includes opposite sex participants, specify the number of male and the number of female students on that team in this caveat box. This does not apply for coed teams. *If you selected **Other Sports**, specify which team(s) are included. *Additionally, provide any other clarifying information here.

If you save the data on this screen, then return to the screen to make changes, please note you must re-save every screen because the survey system has to recalculate the totals.

Head Coaches - Men's Teams

For each men's team, indicate whether the head coach is male or female, was assigned to the team on a full-time or part-time basis, and whether the coach was employed by the institution on a full-time basis or on a part-time or volunteer basis, by entering a 1 in the appropriate field.

The Swimming and Diving (combined) fields allow up to 2 head coaches. The Track and Field and Cross Country (combined) fields allow up to 3.

Male Head Coaches			Female Head Coaches						
Varsity Teams	Assigned to Team on a	Assigned to Team on a	Full-Time Institution Employee	Part-Time Institution Employee	Assigned to Team on a	Assigned to Team on a	Full-Time Institution Employee	Part-Time Institution Employee	Total Head Coaches

	Full-Time Part-Time Basis Basis	or Volunteer	Full-Time Part-Time Basis Basis	or Volunteer	
Baseball		1			
Soccer		1			
Coaching Position Totals	2 0	2 0		0 0	2



Head Coaches - Women's Teams

For each women's team, indicate whether the head coach is male or female, was assigned to the team on a full-time or part-time basis, and whether the coach was employed by the institution on a full-time basis or on a part-time or volunteer basis, by entering a 1 in the appropriate field.

The Swimming and Diving (combined) fields allow up to 2 head coaches. The Track and Field and Cross Country (combined) fields allow up to 3.

	Male Head Coaches			Female Head Coaches					
Varsity Teams	Assigned to Team on a	Assigned to Team on a		Part-Time Institution Employee	Assigned to Team on a	Assigned to Team on a	Full-Time Institution Employee	Part-Time Institution Employee	

	Full-Time Basis	Part-Time Basis	or Volunteer	Full-Time Basis	Part-Time Basis	or Volunteer	Total Head Coaches
Softball	1		1				1
Volleyball	1		1				1
Coaching Position Totals	2	0	2 0	0	0 0	0	2



Head Coaches' Salaries - Men's and Women's Teams

Enter only salaries and bonuses that your institution pays head coaches as compensation for coaching. Do not include benefits on this screen.

Do not include volunteer coaches in calculating the average salary and the Full-Time Equivalent (FTE) Total. For help calculating the FTE total click on the Instructions link on this screen.



Number of Head Coaching Positions Used to Calculate the Average	2 2
Number of Volunteer Head Coaching Positions (Do not include these coaches in your salary or FTE calculations.)	0 0
Average Annual Institutional Salary per Full-time equivalent (FTE)	35,236 31,245
Sum of Full-Time Equivalent (FTE) Positions Used to Calculate the Average	2.00 2.00
CAVEAT	



For each men's team, indicate whether the assistant coach is male or female, was assigned to the team on a full-time or part-time basis, and whether the coach was employed by the institution on a full-time basis or on a part-time or volunteer basis, by entering a 1 in the appropriate field.

	Male Assistant Coaches			Female Assistant Coaches					
Varsity Teams	Assigned to Team on a Full-Time Basis	Assigned to Team on a Part-Time Basis	Full-Time Institution Employee	Part-Time Institution Employee or Volunteer	Assigned to Team on a Full-Time Basis	Assigned to Team on a Part-Time Basis	Full-Time Institution Employee	Part-Time Institution Employee or Volunteer	Total Assistant Coaches


Baseball			
Soccer			1
Coaching Position Totals	0 0	0 0	2
CAVEAT			
]	

Assistant Coaches - Women's Teams

For each women's team, indicate whether the assistant coach is male or female, was assigned to the team on a full-time or part-time basis, and whether the coach was employed by the institution on a full-time basis or on a part-time or volunteer basis, by entering a 1 in the appropriate field.

	Male Assistant Coaches			Female Assistant Coaches					
Varsity Teams	а	Assigned to Team on a		Part-Time Institution Employee	а	to Team on a	Full-Time Institution Employee	Part-Time Institution Employee	Total Assistant
	Full-Time Basis	Part-Time Basis		or Volunteer	Full-Time Basis	Part-Time Basis		or Volunteer	Coaches

Softball			1						1
Volleyball		1	1						1
Coaching Position Totals	1	1	2	0	0	0	0	0	2



Assistant Coaches' Salaries - Men's and Women's Teams

Enter only salaries and bonuses that your institution pays assistant coaches as compensation for coaching. Do not include benefits on this screen.

Do not include volunteer coaches in calculating the average salary and the Full-Time Equivalent (FTE) Total. For help calculating the FTE total click on the Instructions link on this screen.

	Men's leams	women's leams
Average Annual Institutional Salary per Assistant Coaching Position (for coaching duties only)	17,467	17,361
Number of Assistant Coaching Positions Used to Calculate the Average	2	2
Number of Volunteer Assistant Coaching Positions	0	0


....

(Do not include these coaches in your salary or FTE calculations.)

 Average Annual Institutional Salary per Full-time equivalent (FTE)
 27,947

 Sum of Full-Time Equivalent (FTE) Positions Used to Calculate the Average
 1.25

CAVEAT



Athletically Related Student Aid - Men's and Women's Teams

Athletically related student aid is any scholarship, grant, or other form of financial assistance, offered by an institution, the terms of which require the recipient to participate in a program of intercollegiate athletics at the institution. Other student aid, of which a student-athlete simply happens to be the recipient, is not athletically related student aid. If you do not have any aid to report, enter a 0.

	Men's Teams	Women's Teams	Total	
Amount of Aid	480,655	82,400	563,055	
Ratio (percent)	85	15	100%	

 27,947
 27,777

 1.25
 1.25

CAVEAT

The total awards for men's teams is significantly higher due to a larger percentage of non-resident (out	
of state) athletes on the	
men's teams. The reported aid includes a non-resident abatement of \$5,340 per semester per non-	
resident. This abatement	

Recruiting Expenses - Men's and Women's Teams

Recruiting expenses are all expenses an institution incurs attributable to recruiting activities. This includes, but is not limited to, expenses for lodging, meals, telephone use, and transportation (including vehicles used for recruiting purposes) for both recruits and personnel engaged in recruiting, and other expenses for official and unofficial visits, and all other expenses related to recruiting. If you do not have any recruiting expenses to report, enter a 0.

	Men's Teams	Women's Teams	Total
Total	3,404	3,980	7,384
CAVEAT			

Operating (Game-Day) Expenses - Men's and Women's Teams by Team

Operating expenses are all expenses an institution incurs attributable to home, away, and neutral-site intercollegiate athletic contests (commonly known as "game-day expenses"), for (A) Lodging, meals, transportation, uniforms, and equipment for coaches, team members, support staff (including, but not limited to team managers and trainers), and others; and (B) Officials.

For a sport with a men's team and a women's team that have a combined budget, click here for special instructions.

Report actual numbers, not budgeted or estimated numbers. Please do not round beyond the next dollar.

Participants	Operating Expenses per Participant 1,659	By Team 92,920	Participants	Operating Expenses per Participant	By Team	Total Operating Expenses
56	1,659	02.020				
		92,920				92,920
24	1,464	35,145				35,145
			19	3,468	65,886	65,886
			12	1,548	18,573	18,573
80		128,065	31		84,459	212,524
				19 12	19 3,468 12 1,548	19 3,468 65,886 12 1,548 18,573

Note: This screen is for game-day expenses only.

Total Expenses - Men's and Women's Teams

Enter all expenses attributable to intercollegiate athletic activities. This includes appearance guarantees and options, athletically related student aid, contract services, equipment, fundraising activities, operating expenses, promotional activities, recruiting expenses, salaries and benefits, supplies, travel, and any other expenses attributable to intercollegiate athletic activities.

Report actual numbers, not budgeted or estimated numbers. Please do not round beyond the next dollar.

Varsity Teams	Men's Teams	Women's Teams	Total
Baseball	436,743		436,743
Soccer	297,350		297,350
Softball		207,581	207,581
Volleyball		71,034	71,034
Total Expenses of all Sports, Except Football and Basketball, Combined	734,093	278,615	1,012,708
Total Expenses Men's and Women's Teams	734,093	278,615	1,012,708
Not Allocated by Gender/Sport (Expenses not attributable to a particular sport or sports)			67,849
Grand Total Expenses			1,080,557

Total Revenues - Men's and Women's Teams

Your total revenues must cover your total expenses.

Enter all revenues attributable to intercollegiate athletic activities. This includes revenues from appearance guarantees and options, an athletic conference, tournament or bowl games, concessions, contributions from alumni and others, institutional support, program advertising and sales, radio and television, royalties, signage and other sponsorships, sport camps, state or other government support, student activity fees, ticket and luxury box sales, and any other revenues attributable to intercollegiate athletic activities.

Report actual numbers, not budgeted or estimated numbers. Please do not round beyond the next dollar.

Varsity Teams	Men's Teams	Women's Teams	Total
Baseball	457,307		457,307
Soccer	288,815		288,815
Softball		228,358	228,358
Volleyball		67,603	67,603
Total Revenues of all Sports, Except Football and Basketball, Combined	746,122	295,961	1,042,083
Total Revenues Men's and Women's Teams	746,122	295,961	1,042,083

Summary - Men's and Women's Teams

Your Grand Total Revenues must be equal to or greater than your Grand Total Expenses or you will not be able to lock your survey.

	Men's Teams	Women's Teams	Total	
1 <u>Total of Head Coaches' Salaries</u>	70,472	62,490	132,962	
2 Total of Assistant Coaches' Salarie	<u>s</u> 34,934	34,722	69,656	
3 <u>Total Salaries (Lines 1+2)</u>	105,406	97,212	202,618	
4 Athletically Related Student Aid	✓480,65	5 82,400	563,055	

 Not Allocated by Gender/Sport (Revenues not attributable to a particular sport or sports)
 50,019

 Grand Total for all Teams (includes by team and not allocated by gender/sport)
 1,092,102

5 <u>Recruiting Expenses</u>	3,404	3,980	7,384	
6 <u>Operating (Game-Day) Expenses</u>	128,065	84,459	212,524	
7 <u>Summary of Subset Expenses (Lines 3+4+5+6)</u>	717,530	268,051	985,581	
8 <u>Total Expenses for Teams</u>	734,093	278,615	1,012,708	
9 <u>Total Expenses for Teams Minus Subset Expenses (Line</u> <u>8 – Line 7)</u>	16,563	10,564	27,127	
10 Not Allocated Expenses			67,849	
11 Grand Total Expenses (Lines 8+10)			1,080,557	
12 <u>Total Revenues for Teams</u>	746,122	295,961	1,042,083	
13 Not Allocated Revenues			50,019	
14 Grand Total Revenues (Lines 12+13)			1,092,102	
15 <u>Total Revenues for Teams minus Total Expenses for</u> <u>Teams (Line 12-Line 8)</u>	12,029	17,346	29,375	
16 Grand Total Revenues Minus Grand Total Expenses (Line 14- Line	<u>ne 11)</u>		✓ 11,545	

To return to a data entry screen, click on the link in the Navigation Menu.

To proceed to the Supplemental Information screen, click on the link in the Navigation Menu or click on the "Next" button on this screen.

Supplemental Information (optional)

This screen may be used to help the reader better understand the data you have provided, or to help a prospective student-athlete make an informed choice of an athletics program. This information will be viewable on the EADA public website. Please do not include the names of individuals or write messages to the help desk.

To explain specific data entered on a previous screen, please use the caveat box on that screen.

